FULL HEIGHT TURNSTILE

BL-2-3

VERSIONS:

ZA3-BL-2-3

GA3-BL-2-3

MA3-BL-2-3

ELECTROMECHANICAL (MOTOR)

ELECTROMECHANICAL

MECHANICAL







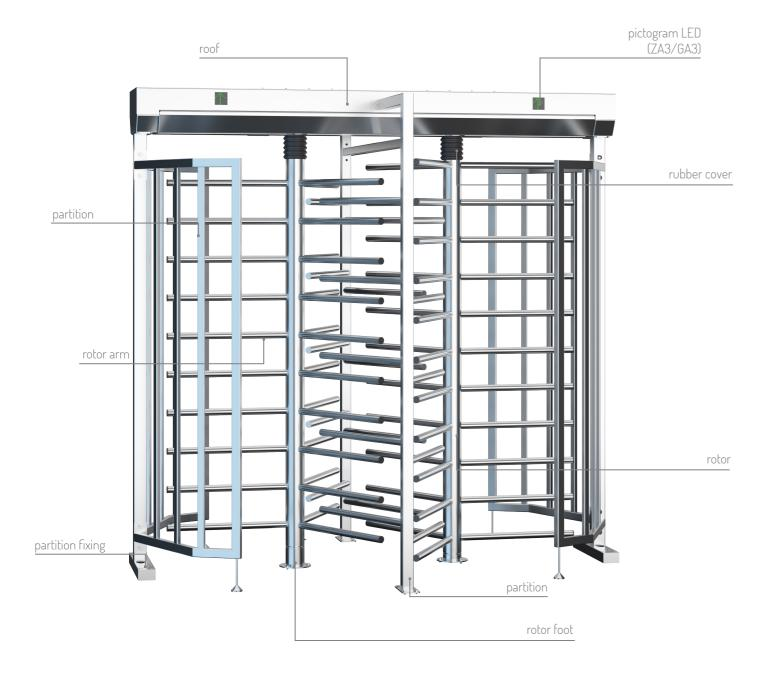
VERSATILITY

Double, full height turnstile. The three sections of the rotor arms allow for comfortable passage. The device designed to assist pedestrian access control at guarded passage ways.


Examples of use:

- points of ticket control and access control for passenger traffic, airports/seaports,
- spassages for authorised personnel, directing passanger traffic,
- points of ticket control at sports facilities, e.g. swimming pools, stadiums, sports and show facilities,
- access and time attendance control points in working places, e.g. offices, dedicated areas in factories.

DEVICE DESCRIPTION



FINISH OPTIONS



RAL COLOR PALETTE EXAMPLES



☐ Non-standard colour/non-standard finishing

Standard finish



IMPORTANT FEATURES

MAIN INPUTS / OUTPUTS

ENTRY

QUEUE LENGTH CONFIGURATION (SIGNAL MEMORY)

CARD READER BUTTON

DISPLAYING OPERATION PARAMETERS /
CONFIGURATION OF WORKING MODES

EXIT

CARD READER

BUTTON

INFORMATION ON THE EXECUTION OF THE TRANSITION CYCLE

LANGUAGE SELECTION

FEEDBACK FEEDBACK (ENTRY) (EXIT)

(LIVII/I)

CONFIGURATION OF UNLOCKING TIME /
FEEDBACK CONFIGURATION

INPUT (LOCK)

TO LOCK
TRANSITION SECTION E.G. WITH A METAL DETECTOR OR BMS

TEST MODE /
CALIBRATION

INPUT (FIRE PROTECTION)

TO UNLOCK
TRANSITION SECTION E.G. WITH A FIRE PROTECTION SYSTEM



VERSION ZA3

ELECTROMECHANICAL (MOTOR)



CONTROL: MAGTRONIC

The mechanism is adapted to work with the MACTRONIC electronic system enabling, among others, settings of operating modes, diagnostics, control with external systems.



MODES OF OPERATION

The device enables operation in various modes, e.g. pedestrian traffic control for both traffic directions or pedestrian traffic control for any selected traffic direction.



EASY CONFIGURATION

Operation modes and functions can be easily configured via the control panel with display and manipulator.



LED PICTOGRAMS

Visual signaling (diode pictograms) inform about the directions of possible traffic in the crossing section that are turned on and off.



PRECISE ROTOR POSITION MEASUREMENT SYSTEM

The device is equipped with an electronic rotor position measurement system, which, using an encoder, allows you to control the operation of the locking system and smooth rotor movement.



ASSISTING MOVEMENT OF ROTOR

The mechanism of the device is equipped with an electromechanical system supporting the rotation of the arms (motor).



LOCKING SYSTEM

The device has a system that unlocks the device in the event of a power failure.



ELECTROMECHANICAL



CONTROL: MAGTRONIC

The mechanism is adapted to work with the MACTRONIC electronic system enabling, among others, settings of operating modes, diagnostics, control with external systems.



MODES OF OPERATION

The device enables operation in various modes, e.g. pedestrian traffic control for both traffic directions or pedestrian traffic control for any selected traffic direction.



EASY CONFIGURATION

Operation modes and functions can be easily configured via the control panel with display and manipulator.



I FD PICTOGRAM

Visual signaling (diode pictograms) inform about the directions of possible traffic in the crossing section that are turned on and off.



MECHANICAL ROTOR POSITIONING

The device has a mechanical system for positioning the rotor arms.



ASSISTING MOVEMENT OF ROTOR

The mechanism of the device is equipped with a mechanical-pneumatic system supporting the rotation of the arms.



LOCKING SYSTEM

The device has a system that unlocks the device in the event of a power failure.

VERSION MA3

MECHANICAL



BLOCKING THE SELECTED DIRECTION OF MOVEMENT

Possibility to block the selected direction of movement with a key.

PARAMETERS

DADAMETO	VALUE / VERSION				
PARAMETR	ZA3	GA3**	МАЗ		
Power supply voltage:	~24VAC	~24VAC	not applicable (mechanical version)		
Peak current:	130 VA	90 VA	not applicable (mechanical version)		
Minimum power consumption:	5 A	2 A	not applicable (mechanical version)		
Control signal:	(max. 1 sek)	(max. 1 sek)	not applicable (mechanical version)		
Feedback signal:	potential-free NO / NC	potential-free NO / NC	not applicable (mechanical version)		
Operating temperature:	-25° do +50° C	-25° do +50° C	-25° do +50° C		
Storage temperature:	-30° do +60° C	-30° do +60° C	-30° do +60° C		
IP protection rate:	IP 43*	IP 43*	IP 43*		
Realive humidity:	10-80%	10-80%	10-80%		

^{*} it is possible to increase the degree of IP protection at the stage of ordering

DEVICE NAMING SCHEME

MECHANISM	MECHANISM HOUSING NUMBER OF I	NI IMPED OF LANCE	LANES NUMBER OF ROTOR WINGS	FINISH TYPE		
TYPE		NUMBER OF LANES		BODY	ROOF	ROTOR
ZA3 / GA3 /MA3	BL	2	3	N/O/D/M	N/O/D/M	N/0

Examples of markings:

• ZA3-BL-2-3 NNN - mechanism ZA3, housing type - BL, number of lanes - 2, number of rotor wings - 3, rfinish type: stainless rotor, stainless body, stainless roof.

Available finishes:

- N stainless
- M powder-coated
- 0 galvanized
- D (duplex) galvanized and powder-coated

NOTE: Standard finish includes AISI 304 (INOX) stainless steel.

All information given herein is valid at time of publication. GASTOP reserves the right to introduce changes to this offer, concerning both models as well as their construction and equipment. This document does not constitute an offer as understood by law and is published solely for the purpose of information. Optional equipment presented in this brochure may not be available. Product photos and visualizations presented herein may not accurately show technologies in use, properties of materials or colors. Please refer to an authorized distributor or directly to the device manufacturer for detailed information on the above mentioned parameters.

All rights reserved Gastop Production Sp. z o.o.

ADDITIONAL OPTIONS

ROOFING * DP2 PS1 PSN-2 PSN-2

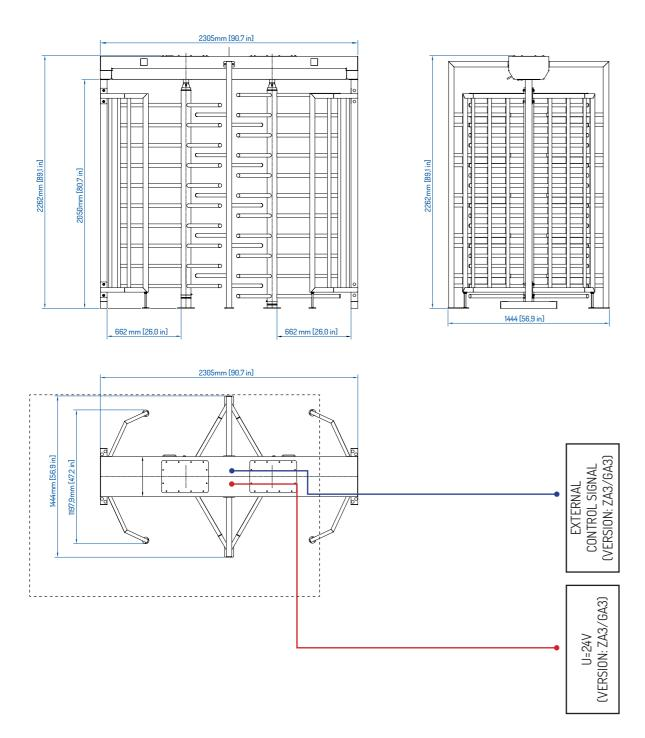


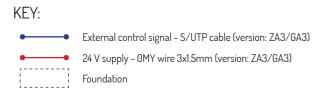


^{**} The possibility of installing a reverse coil (at the stage of ordering) in order to automatically unlock the mechanism after a power failure.

^{*}Optional equipment is not included in the equipment of the device.

DIMENSIONS









EU: GASTOPGROUP.COM USA: GASTOP.US